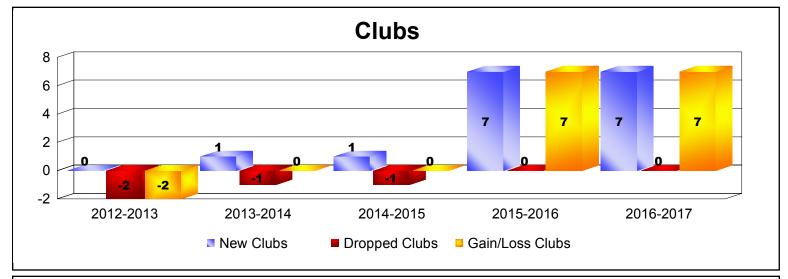
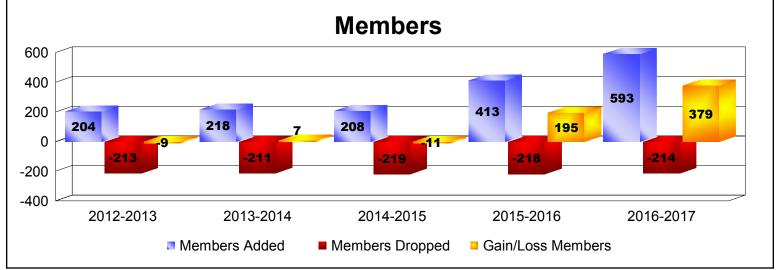
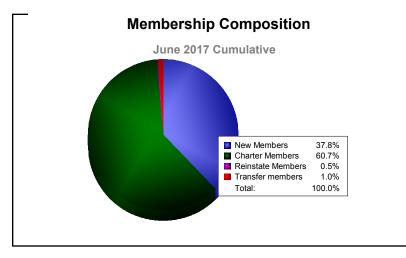
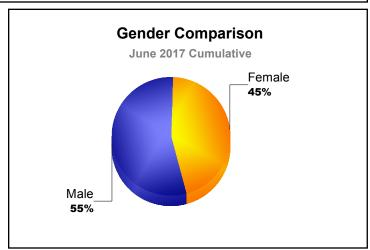
District 4 C4 As of June 2017 Cumulative

Year	New Clubs	Dropped Clubs	Gain/ Loss Clubs	New Members	Charter Members	Reinstate Members	Transfer Members	Total Member Added	Total Members Dropped	Gain/ Loss Members
2012-2013	0	-2	-2	187	12	0	5	204	-213	-9
2013-2014	1	-1	0	140	45	12	21	218	-211	7
2014-2015	1	-1	0	154	40	5	9	208	-219	-11
2015-2016	7	0	7	217	186	5	5	413	-218	195
2016-2017	7	0	7	224	360	3	6	593	-214	379
Average	3	-1	2	184	129	5	9	327	-215	112









MBR0065 Page 1 of 1 7/21/2017 12:48:08PM